More effective EMI reduction techniques for high-demand consumer applications

Innovative drop-in SSC solutions effectively manage EMC preventing costly redesign, reducing production time, and maximizing valuable circuit board real estate.

NARENDAR "BUDDY" VENUGOPAL

PulseCore Semiconductor Campbell, CA

As technology advances become even more sophisticated and applications become increasingly streamlined, traditional methods of EMI reduction are not providing sufficient results for meeting regulatory standards and production requirements. Product engineers who design a full spectrum of high-performance, high-demand consumer electronics applications are turning to innovative alternatives to overcome these obstacles.

REDUCING EMI WITH TRADITIONAL MEASURES

While passive measures of reducing EMI are popular in numerous consumer product applications, they tend to compromise the signal integrity of the clock and other switching signals. Such measures include placing physical resistors, inductors, ferrite beads, and capacitors on the signal path to attenuate any lowpass filter signals. Other methods such as shielding and other mechanical band aids, add cost and weight. On the other hand, spread spectrum clocking (SSC) is an active approach to EMI reduction that attacks EMI at the source-a pulsating clock that generates peaks of electromagnetic energy. This technique involves modulating (increasing and decreasing) the frequency of a clock signal over a period of time thereby "spreading" the electromagnetic energy generated by these switching signals over a selected band of the frequency spectrum, a process that smoothes over the energy spikes of the frequencies and harmonics. This reduces peak emissions to levels that comply with FCC or other regulatory requirements. This technique is particularly effective when applied to the master or source clocks in systems as it provides the spread spectrum benefit to all switching signals derived from these master clocks.

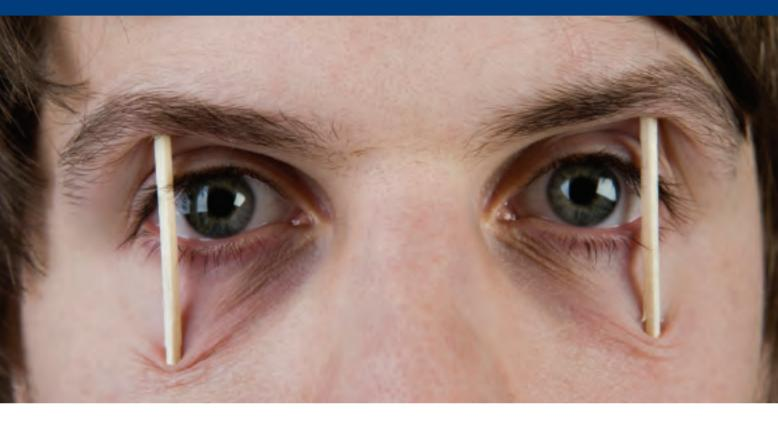
Despite all these advantages over passive solutions, traditional spread spectrum measures do have several drawbacks. For instance, it is highly likely that architectural changes will be needed to accommodate these techniques if they are applied at the source. One example is the need for deep FIFOs or extra pins on an ASIC to ensure that functionality is not compromised. Maintaining clock and data synchronization is a serious challenge that can present itself when these techniques are applied directly to selected independent sub-system clocks. Also, current spread spectrum methods cannot be used in timing-sensitive applications, such as USB.

SPREAD SPECTRUM CLOCKING GOES FURTHER

Limiting or confining the variations in signal frequencies to defined regions corresponding to clock edges can eliminate the potential misalignment of clock and data windows. This design option solves

Losing sleep over EMI?

Symptoms include...Unreasonable trade offs between performance and emissions...Product delays caused by inability to pass FCC approval...Excessive use of passives and other acts of desperation

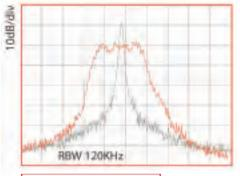


Rest easy with PulseCore Timing-Safe,™ the industry's only true drop-in spread spectrum EMI reduction IC.

Conventional spread spectrum techniques can have severe side effects, like performance trade-offs, architectural compromises, and the engineer's worst nightmare — loss of clock/data synchronization. Solve unexpected EMI emergencies with fast-acting Timing-Safe,[™] the industry's only true drop-in EMI solution that provides spread spectrum on any clock path. For more information or to obtain a sample, visit www.pulsecoresemi.com.

Don't lose sleep over EMI. Think Timing-Safe.™ Think PulseCore.

WARNING: If you have too much time on your hands or too much money in your budget, you should not use Timing-Safe.[™] Side effects may include accelerated performance, rapid time-to-market and severe cost savings.





Amplitude of the spectral harmonics is reduced significantly.



How is finding the right core for your EMC design making you feel today?



...to be able to reach your customer service team with product questions




... by the level of in-stock inventory in prototype-to-production quantities



... to find most products can be delivered to you in 24 hours

If you aren't feeling this way, then look to Dexter...

In North America: 800-775-3829 In Europe: +44-1189-602430 In China +86-512-62620226 info@dextermag.com



EMI Suppression Cores Bobbins Thermistors Specialty Services

www.dextermag.com/IT.aspx

081 **Device B** η Λ **Device** A Input

MORE EFFECTIVE EMI REDUCTION TECHNIQUES

SS Disabled

Locked and Synchronized

Figure 1. Consider the waveform illustrated in two spread spectrum devices, in which A is a standard spread spectrum device and B is a device that employs true drop-in spread spectrum technology. When disabled, both devices lock synchronously to the input signal.

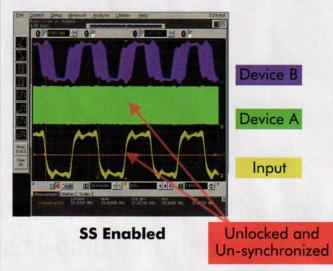


Figure 2. Now, consider the same two devices with spread spectrum enabled. The output waveform of device A, the conventional spread spectrum device, is completely out of synchronization with the input. On the other hand, the waveform of device B, which employs a new technology, is synchronized, in phase, and exhibits an extremely wellcontrolled spread spectrum modulation.

a major drawback of traditional spread spectrum EMI reduction, and there are innovative technologies that effectively reduce the peak amplitudes of clock signals while maintaining synchronization throughout the system and protecting data integrity-thus, eliminating the possibility of cycle slip, which is detailed above. At the same time, Federal Communications Commission (FCC) compliance can be achieved using this type of technology.

ELIMINATING CYCLE SLIP

While faster data rates have made FCC compliance

a challenge, spreading the master clock at its origin is the first choice in meeting FCC standards and offers an ideal approach. This method keeps the data and the clock synchronized throughout the system. Often, the master clock gets distributed to multiple subsystems. Several subsystems could function well with spread spectrum applied to the master clock. In certain designs, however, subsystem clocks may require independent spreading

of EMI. In such cases, the data and the clock can lose synchronization and can produce a cycle slip.

Still, there are ICs that can provide spread spectrum clock modulation for EMI reduction without the

associated cycle slip. These devices employ a unique proprietary, patentpending technology, and they can be inserted directly into the subsystem clock path—providing true dropin solutions to reduce subsystem EMI on any clock path. These EMI reduction ICs are flexible and can be added at any point in the design process—early or late—to achieve FCC compliance with minimal redesign. See Figures 1 and 2 for a comparison of results from a device that employs conventional spread spectrum clocking and a second device that employs true drop-in spread spectrum technology.

Despite all these advantages over passive solutions, traditional spread spectrum measures do have several drawbacks.

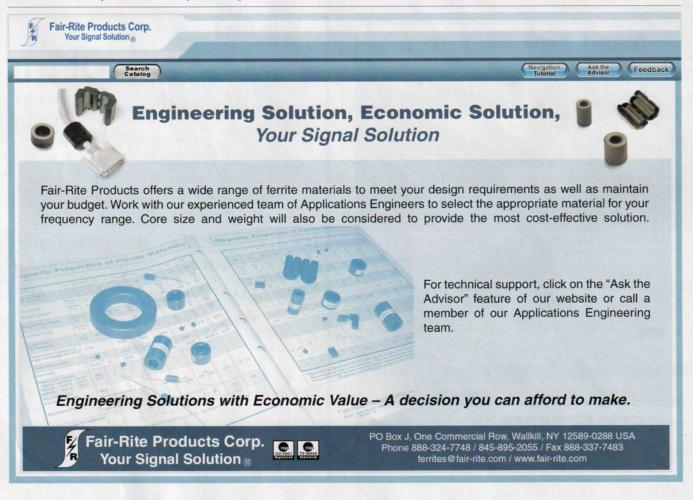
LOWERING PEAK EMI LEVELS IN AN LCD TV APPLICATION

LCD TVs are one example of an application that benefits from drop-in

spread spectrum EMI reduction technology. With high-definition video increasingly in demand, LCD TV sales are on the rise. Sales are expected to skyrocket in the United States when all broadcast television stations end analog signals and begin broadcasting only in digital in June 2009. LCD TV manufacturers are preparing to take advantage of this opportunity by offering bigger and better LCD TVs. Unfortunately, an increase in size and performance

also produces more EMI. If EMI levels do not meet FCC requirements and a system redesign is required at the end of a product's design cycle, production time and costs could increase significantly.

When one leading LCD TV manufacturer's product was nearing the end of its production cycle and did not achieve FCC compliance, the



filters & ferrites

manufacturer needed an expedient solution. Designers needed to address the problem of EMI originating from a 61-MHz low-voltage differential signaling (LVDS) clock. Previously, magnetic-shielding rings had been used to reduce the EMI at the LVDS cable. Increasing the number of rings was considered as a possible solution, but this would have increased production time and costs—and even the size of the cable itself. At that point in the production cycle, this was time, money, and space the manufacturer couldn't afford to lose.

Applying the drop-in IC at the LVDS clock dramatically lowered peak EMI levels during subsequent compliance testing. This new technology enabled the manufacturer to meet FCC standards without adding more magnetic-shielding material. The manufacturer was even able to reduce the use of this material by 75 percent, a change that saved valuable printed circuit board real estate and additional production costs.

CONCLUSION

Drop-in spread spectrum technology has dramatically changed the way product engineers can apply spread spectrum modulation techniques to a variety of platforms and applications. By ensuring that timing-sensitive interfaces and IP blocks within systems are not impacted by the altered clock, this flexible and compact technology can be used easily and effectively in systems that were once ill-suited to SSC because of likely performance degradation and functional failures. This technology is well suited to several applications and interfaces, such as USB, HDMI, and LVDS, among others. Designers can now confidently push the limits of system performance while comfortably meeting the growing demands for cutting-edge consumer applications using this true drop-in solution.

Founder, Chief Technology Officer and Vice President/General Manager of PulseCore Semiconductor. Buddy has 20 years of mixedsignal IC design, operations, marketing, and management experience. He holds graduate degrees in electrical engineering and applied physics from the Indian Institute of Science in Bangalore, India, and the University of California, San Diego and undergraduate degrees in physics and electronics.

PulseCore Semiconductor is a leading provider of standard and custom high-speed, low-power analog and mixed-signal silicon solutions for EMI reduction, clocking, power management, and system monitoring.

MORE ON OUR WEBSITE

Spread spectrum clocking is an increasingly popular technique for forestalling interference. Design concerns involving this and other techniques are discussed in papers found in articles archived on *InterferenceTechnology.com* at www.interferencetechnology.com/ articles.html.

NARENDAR "BUDDY" VENUGOPAL is a



