

# Small Signal Diode FDLL4150

#### **Features**

• This is a Pb-Free and Halide Free Device

### **ABSOLUTE MAXIMUM RATINGS**

(Values are at T<sub>A</sub> = 25°C unless otherwise noted.) (Notes 1 and 2)

Symbol	Parameter		Value	Unit
$W_{IV}$	Working Inverse Voltage		50	٧
Io	Average Rectified Forward Current		200	mA
I <sub>F</sub>	DC Forward Current		400	mA
İF	Recurrent Peak Forward Current		600	mA
I <sub>FSM</sub>	Non-Repetitive Peak Forward	Pulse Width = 1.0 s	1.0	Α
	Current	Pulse Width = 1.0 μs	4.0	
T <sub>STG</sub>	Storage Temperature Range		-65 to +200	°C
$T_J$	Operating Junction Temperature		175	°C

Stresses exceeding those listed in the Maximum Ratings table may damage the device. If any of these limits are exceeded, device functionality should not be assumed, damage may occur and reliability may be affected.

- 1. These ratings are based on a maximum junction temperature of 200°C.
- These are steady-state limits. onsemi should be consulted on applications involving pulsed or low-duty-cycle operations.

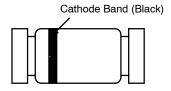
### THERMAL CHARACTERISTICS

		Max	
Symbol	Parameter	1N/FDLL4150	Unit
$P_{D}$	Power Dissipation	500	mW
	Derate above 25°C	3.33	mW/°C
$R_{ hetaJA}$	Thermal Resistance, Junction to Ambient	300	°C/W



MiniMELF/SOD-80 CASE 100AD

### MARKING DIAGRAM



(-1st band denotes cathode terminal and has wider width)

## **ORDERING INFORMATION**

Device	Package	Shipping <sup>†</sup>
FDLL4150	MiniMELF/SOD-80 (Pb-Free/Halide Free)	2500 / Tape & Reel
	(PD-Flee/Hallde Flee)	Tape & neer

<sup>†</sup>For information on tape and reel specifications, including part orientation and tape sizes, please refer to our Tape and Reel Packaging Specification Brochure, BRD8011/D.

# **ELECTRICAL CHARACTERISTICS** (Values are at $T_A = 25$ °C unless otherwise noted.)

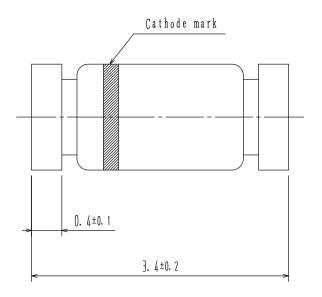
Symbol	Parameter	Test Conditions	Min	Max	Unit
B <sub>V</sub>	Breakdown Voltage	Ι <sub>R</sub> = 5.0 μΑ	75	-	V
I <sub>R</sub>	Reverse Current	V <sub>R</sub> = 50 V	-	100	nA
		V <sub>R</sub> = 50 V, T <sub>A</sub> = 150°C	-	100	μΑ
$V_{F}$	Forward Voltage	I <sub>F</sub> = 1.0 mA	540	620	mV
		I <sub>F</sub> = 10 mA	660	740	
		I <sub>F</sub> = 50 mA	760	860	1
		I <sub>F</sub> = 100 mA	820	920	1
		I <sub>F</sub> = 200 mA	0.87	1.0	V
Co	Diode Capacitance	V <sub>R</sub> = 0, f = 1.0 MHz	-	2.5	pF
t <sub>rr</sub>	Reverse Recovery Time	$I_F = I_R = 10 \text{ mA} - 200 \text{ mA}, R_L = 100 \Omega$	-	4.0	ns
		$I_F = I_R = 200 \text{ mA} - 400 \text{ mA}, R_L = 100 \Omega$	-	6.0	ns
T <sub>FR</sub>	Forward Recovery Time	I <sub>F</sub> = 200 mA, V <sub>FR</sub> = 1.0 V	-	10	ns

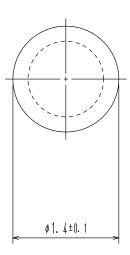
Product parametric performance is indicated in the Electrical Characteristics for the listed test conditions, unless otherwise noted. Product performance may not be indicated by the Electrical Characteristics if operated under different conditions.



MiniMELF / SOD-80 CASE 100AD ISSUE O

**DATE 30 APR 2012** 





NOTES: UNLESS OTHERWISE SPECIFIED

- A) PACKAGE STANDARD REFERENCE: JEDEC DO-213, VARIATION AC.
- B) ALL DIMENSIONS ARE IN MILLIMETERS.
- C CORNER RADIUS IS OPTIONAL.
- D) DRAWING FILE NAME: SOD80A REV01

DOCUMENT NUMBER:	98AON79582E	Electronic versions are uncontrolled except when accessed directly from the Document Repository. Printed versions are uncontrolled except when stamped "CONTROLLED COPY" in red.	
DESCRIPTION:	MINIMELF / SOD-80		PAGE 1 OF 1

onsemi and ONSEMI are trademarks of Semiconductor Components Industries, LLC dba onsemi or its subsidiaries in the United States and/or other countries. onsemi reserves the right to make changes without further notice to any products herein. onsemi makes no warranty, representation or guarantee regarding the suitability of its products for any particular purpose, nor does onsemi assume any liability arising out of the application or use of any product or circuit, and specifically disclaims any and all liability, including without limitation special, consequential or incidental damages. onsemi does not convey any license under its patent rights nor the rights of others.

onsemi, Onsemi, and other names, marks, and brands are registered and/or common law trademarks of Semiconductor Components Industries, LLC dba "onsemi" or its affiliates and/or subsidiaries in the United States and/or other countries. onsemi owns the rights to a number of patents, trademarks, copyrights, trade secrets, and other intellectual property. A listing of onsemi's product/patent coverage may be accessed at <a href="www.onsemi.com/site/pdf/Patent-Marking.pdf">www.onsemi.com/site/pdf/Patent-Marking.pdf</a>. Onsemi reserves the right to make changes at any time to any products or information herein, without notice. The information herein is provided "as-is" and onsemi makes no warranty, representation or guarantee regarding the accuracy of the information, product features, availability, functionality, or suitability of its products for any particular purpose, nor does onsemi assume any liability arising out of the application or use of any product or circuit, and specifically disclaims any and all liability, including without limitation special, consequential or incidental damages. Buyer is responsible for its products and applications using onsemi products, including compliance with all laws, regulations and safety requirements or standards, regardless of any support or applications information provided by onsemi. "Typical" parameters which may be provided in onsemi data sheets and/or specifications can and do vary in different applications and actual performance may vary over time. All operating parameters, including "Typicals" must be validated for each customer application by customer's technical experts. onsemi does not convey any license under any of its intellectual property rights nor the rights of others. onsemi products are not designed, intended, or authorized for use as a critical component in life support systems or any FDA class 3 medical devices with a same or similar classification in a foreign jurisdiction or any devices intended for implantation in the human body. Should Buyer purchase

#### ADDITIONAL INFORMATION

**TECHNICAL PUBLICATIONS:** 

 $\textbf{Technical Library:} \ \underline{www.onsemi.com/design/resources/technical-documentation}$ 

onsemi Website: www.onsemi.com

ONLINE SUPPORT: www.onsemi.com/support

For additional information, please contact your local Sales Representative at

www.onsemi.com/support/sales