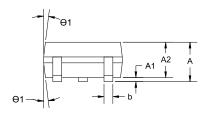
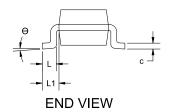


**TOP VIEW** 



SIDE VIEW



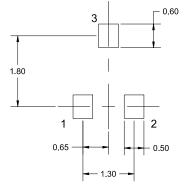
## SC-70, 3 Lead, 1.25x2 CASE 419AB ISSUE A

**DATE 13 FEB 2023** 

## NOTES:

- 1. ALL DIMENSIONS ARE IN MILLIMETERS. ANGLES IN DEGREES.
- 2. COMPLIES WITH JEDEC MO-203

	MILLIMETERS		
DIM	MIN.	NOM.	MAX.
Α	0.80		1.10
A1	0.00		0.10
A2	0.80	0.90	1.00
b	0.15		0.30
С	0.08		0.22
D	1.80	2.00	2.20
E	1.80	2.10	2.40
E1	1.15	1.25	1.35
е	0.65 BSC		
L	0.26	0.36	0.46
L1	0.42 REF		
θ	0°		8°
Θ1	4°		10°



## **SOLDERING FOOTPRINT**

For additional information on our Pb-Free strategy and soldering details, please download the ON Semiconductor Soldering and Mounting Techniques Reference Manual, SOLDERRM/D.

DOCUMENT NUMBER:	98AON34256E	Electronic versions are uncontrolled except when accessed directly from the Document Repository. Printed versions are uncontrolled except when stamped "CONTROLLED COPY" in red.		
DESCRIPTION:	SC-70, 3 LEAD, 1.25X2		PAGE 1 OF 1	

onsemi and ONSEMI are trademarks of Semiconductor Components Industries, LLC dba onsemi or its subsidiaries in the United States and/or other countries. onsemi reserves the right to make changes without further notice to any products herein. onsemi makes no warranty, representation or guarantee regarding the suitability of its products for any particular purpose, nor does onsemi assume any liability arising out of the application or use of any product or circuit, and specifically disclaims any and all liability, including without limitation special, consequential or incidental damages. onsemi does not convey any license under its patent rights nor the rights of others.